
M⁹GILL_®

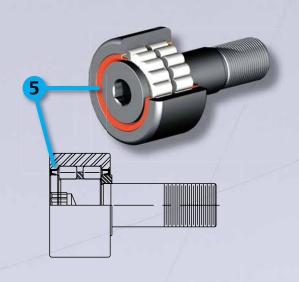
Heavy-Duty Camrol® Bearings



A Negat Dialla

REGAL

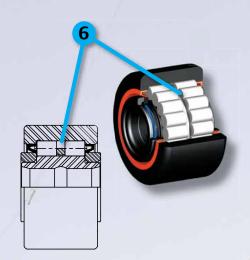
Heavy-Duty CAMROL® Bearings Features



Resists Contamination

Even a small amount of contamination can significantly reduce bearing life. Dust can wick oil out of the bearing, water can wash grease out, and particulate matter or contamination can dent raceways.

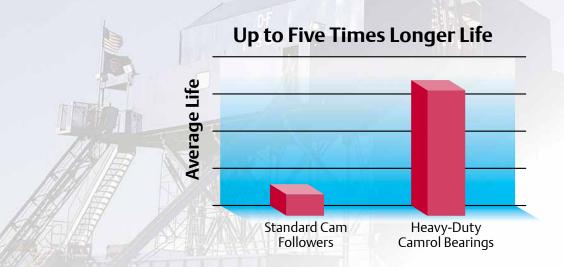
5. Rubber Lip Seals are standard in the Heavy-Duty CAMROL Bearings. Although standard cam followers do well in most situations, at times, seals such as those in the Heavy-Duty CAMROL Bearing are needed for increased protection against contamination. The rubber lip seals are pointed inward for improved grease retention.



Provides Lube-For-Life Operation

Heavy-Duty CAMROL Bearings last up to 5 times longer than standard needle bearing cam followers in lube-for-life tests.

6. Large Lubricant Reservoirs and rubber lip seals help keep more grease in the bearing for maintenance-free operation.



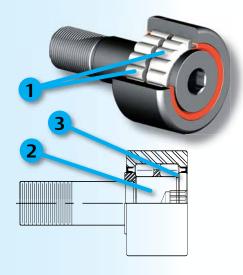
Heavy-Duty CAMROL® Bearings Features

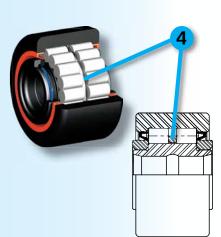
The Industry Leader...

In 1937, McGILL engineers invented the first needle bearing cam follower. Since that time the McGILL® CAMROL Bearing line has maintained its leadership position through development of innovative solutions to the problems faced by industry.

The Problem Solver...Heavy-Duty

McGILL Heavy-Duty CAMROL bearings are designed to help solve some of the toughest problems in your cam follower applications. Utilizing Heavy-Duty CAMROL Bearings in situations involving incidental thrust loads, higher speeds, contamination, or maintenance-free operation can provide significant operational life increases over standard cam followers.





Improved Thrust Capability

Standard needle bearing cam followers are designed to handle heavy radial loads, however, thrust loads can cause early failure.

1. Double Rows of Cylindrical Rollers are designed in the bearing to help it take incidental thrust sometimes associated with cam follower operation. The double row of cylindrical rollers also allows for high speeds and a high dynamic rating for extended fatigue life.

Maintains McGILL Quality Features

The Heavy-Duty CAMROL Bearing was designed with tough applications in mind, and maintains a quality, robust design unique to McGILL.

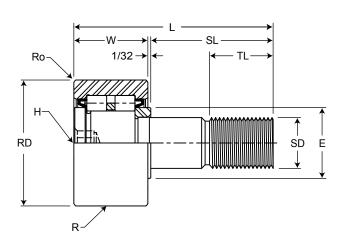
- **2.** Zone Hardened raceways provide high load ratings, and the ductile stem gives strength for absorbing shocks.
- Integral Flange in the stud type prevents disassembly in thrust load situations.
- **4.** Center Thrust Ring provides a smooth surface for thrust load carrying and roller guidance.



CFD Series

Ro-RD SD

CCFD Series



	All These																
	Bearing Number		Roller Diameter RD +.000 001	Roller Width W +.000 005	Stud Diameter SD +.001 000	Stud Length SL	Min. Thread Length TL	Fine Threads Class 2A	Hex Hole Size H	Endplate OD E	Outer Corner Radius Ro	Crown Radius R (CCFD)	Rec'd Hsg. Bore +.0002 0003	Max Rec'd Torque** InLbs.	ISO/ABMA Load Rating		Track Roller Load
															Dynamic Lbs.	Static Lbs.	Rating Dynamic Lbs.
	CFD-1 1/4	CCFD-1 1/4	1.250	.750	.500	1 1/4	5/8	1/2-20	1/4	45/64	.03	14	.5003	350	4000	4260	3300
	CFD-1 3/8	CCFD-1 3/8	1.375	.750	.500	1 1/4	5/8	1/2-20	1/4	45/64	.05	14	.5003	350	4000	4260	3600
	CFD-1 1/2	CCFD-1 1/2	1.500	.875	.625	1 1/2	3/4	5/8-18	5/16	55/64	.06	20	.6253	650	6150	6910	5000
	CFD-1 5/8	CCFD-1 5/8	1.625	.875	.625	1 1/2	3/4	5/8-18	5/16	55/64	.06	20	.6253	650	6150	6910	5400
	CFD-1 3/4	CCFD-1 3/4	1.750	1.000	.750	13/4	7/8	3/4-16	5/16	15/16	.06	20	.7503	1250	7900	9190	6650
	CFD-1 7/8	CCFD-17/8	1.875	1.000	.750	13/4	7/8	3/4-16	5/16	15/16	.06	20	.7503	1250	7900	9190	7100
	CFD-2	CCFD-2	2.000	1.250	.875	2	1	7/8-14	7/16	1 5/32	.09	24	.8753	1500	12100	14600	9500
	CFD-2 1/4	CCFD-2 1/4	2.250	1.250	.875	2	1	7/8-14	7/16	1 5/32	.09	24	.8753	1500	12100	14600	10500
	CFD-2 1/2	CCFD-2 1/2	2.500	1.500	1.000	2 1/4	1 1/8	1-14	1/2	15/16	.09	30	1.0003	2250	16600	22600	14000
	CFD-2 3/4	CCFD-23/4	2.750	1.500	1.000	2 1/4	1 1/8	1-14	1/2	1 5/16	.09	30	1.0003	2250	16600	22600	15000
	CFD-3	CCFD-3	3.000	1.750	1.250	2 1/2	1 1/4	1 1/4-12	3/4	1 27/32	.13	30	1.2503	3450	25100	36500	18300
	CFD-3 1/4	CCFD-3 1/4	3.250	1.750	1.250	2 1/2	1 1/4	1 1/4-12	3/4	1 27/32	.13	30	1.2503	3450	25100	36500	20300
	CFD-3 1/2	CCFD-3 1/2	3.500	2.000	1.375	2 3/4	1 3/8	1 3/8-12	3/4	2 3/16	.13	30	1.3753	4200	34200	52500	23700
	CFD-4	CCFD-4	4.000	2.250	1.500	3 1/2	1 1/2	1 1/2-12	3/4	2 27/64	.13	30	1.5003	5000	44100	67900	32500
	CFD-5	CCFD-5	5.000	2.750	2.000	5 1/16	2 9/16	2-12	7/8	2 61/64	.13	48	2.0003	5000	67800	109500	50500
	CFD-6	CCFD-6	6.000	3.250	2.500	6	3	2 1/2-12	1	3 11/16	.13	56	2.5003	5000	101900	169900	71500

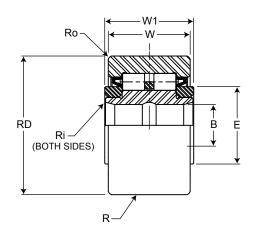
^{*1/16} for CFD/CCFD 5 and 6
**Clamping torque is based on dry threads. If threads are lubricated, use half of values shown.
***Ratings for comparison purposes only.



CYRD Series

Ro-RD Ri – (BOTH SIDES)

CCYRD Series



Bearing Number		Roller Diameter RD +.000 001	Roller Width W +.000 005	Bore Diameter B +.0002 0004	Overall Width W1 +.005 010	Endplate OD E	Outer Corner Radius Ro	Crown Radius R (CCYRD)	Bore Corner Ri** Min.	Recommended Shaft Diameter			ISO/ABMA Load Rating		Track Roller Load
										Push Fit +/0002	Drive Fit +/0002		Dynamic Lbs.	Static Lbs.	Rating Dynamic Lbs.
CYRD-1 1/4	CCYRD-1 1/4	1.250	.750	.3750	.8125	45/64	.03	14	.030	.3745	.3751	350	4000	4260	3300
CYRD-1 3/8	CCYRD-1 3/8	1.375	.750	.3750	.8125	45/64	.05	14	.030	.3745	.3751	350	4000	4260	3600
CYRD-1 1/2	CCYRD-1 1/2	1.500	.875	.4375	.9375	55/64	.06	20	.040	.4370	.4376	650	6150	6910	5000
CYRD-1 5/8	CCYRD-1 5/8	1.625	.875	.4375	.9375	55/64	.06	20	.040	.4370	.4376	650	6150	6910	5400
CYRD-1 3/4	CCYRD-1 3/4	1.750	1.000	.5000	1.0625	15/16	.06	20	.050	.4995	.5001	1250	7900	9190	6650
CYRD-17/8	CCYRD-17/8	1.875	1.000	.5000	1.0625	15/16	.06	20	.050	.4995	.5001	1250	7900	9190	7100
CYRD-2	CCYRD-2	2.000	1.250	.6250	1.3125	1 5/32	.09	24	.060	.6245	.6251	1500	12100	14600	9500
CYRD-2 1/4	CCYRD-2 1/4	2.250	1.250	.6250	1.3125	1 5/32	.09	24	.060	.6245	.6251	1500	12100	14600	10500
CYRD-2 1/2	CCYRD-2 1/2	2.500	1.500	.7500	1.5625	1 5/16	.09	30	.070	.7495	.7501	2250	16600	22600	14000
CYRD-23/4	CCYRD-23/4	2.750	1.500	.7500	1.5625	1 5/16	.09	30	.070	.7495	.7501	2250	16600	22600	15000
CYRD-3	CCYRD-3	3.000	1.750	1.0000	1.8125	1 27/32	.13	30	.080	.9994	1.0002	3450	25100	36500	18300
CYRD-3 1/4	CCYRD-3 1/4	3.250	1.750	1.0000	1.8125	1 27/32	.13	30	.080	.9994	1.0002	3450	25100	36500	20300
CYRD-3 1/2	CCYRD-3 1/2	3.500	2.000	1.1250	2.0625	2 3/16	.13	30	.090	1.1244	1.1252	4200	34200	52500	23700
CYRD-4	CCYRD-4	4.000	2.250	1.1250	2.3125	2 27/64	.13	30	.100	1.2494	1.2502	5000	44100	67900	32500
CYRD-5	CCYRD-5	5.000	2.750	1.7500	2.8750	2 61/64	.13	48	.110	1.7494	1.7502	5000	67800	109500	50500
CYRD-6	CCYRD-6	6.000	3.250	2.2500	3.3750	3 11/16	.13	56	.120	2.2494	2.2506	5000	101900	169900	71500

^{*}Ratings for comparison purposes only.
**Max. fillet for shaft



Regal Power Transmission Solutions 7120 New Buffington Road Florence, KY 41042

Customer Service: 800-626-2120 800-262-3292 Technical Service: 800-626-2093

www.RegalPTS.com

APPLICATION CONSIDERATIONS

The proper selection and application of power transmission products and components, including the related area of product safety, is the responsibility of the customer. Operating and performance requirements and potential associated issues will vary appreciably depending upon the use and application of such products and components. The scope of the technical and application information included in this publication is necessarily limited. Unusual operating environments and conditions, lubrication requirements, loading supports, and other factors can materially affect the application and operating results of the products and components and the customer should carefully review its requirements. Any technical advice or review furnished by Regal-Beloit America, Inc. and its affiliates with respect to the use of products and components is given in good faith and without charge, and Regal assumes no obligation or liability for the advice given, or results obtained, all such advice and review being given and accepted at customer's risk. For a copy of our Standard Terms and Conditions of Sale, Disclaimers of Warranty, Limitation of Liability and Remedy, please contact Customer Service at 1-800-626-2120. These terms and conditions of sale, disclaimers and limitations of liability apply to any person who may buy, acquire or use a Regal Beloit America Inc. product referred to herein, including any person who buys from a licensed distributor of these branded products.

A Regal Brand



www.regalbeloit.com