

## BALL SCREW SUPPORT BEARINGS

NSKHPS - BSBD SERIES



As one of the world's leading manufacturers of rolling bearings, linear technology components and steering systems, we can be found on almost every continent – with production facilities, sales offices and technology centres – because our customers appreciate short decision-making channels, prompt deliveries and local service.



### The NSK company

NSK commenced operations as the first Japanese manufacturer of rolling bearings back in 1916. Ever since, we have been continuously expanding and improving not only our product portfolio but also our range of services for various industrial sectors. In this context, we develop technologies in the fields of rolling bearings, linear systems, components for the automotive industry and mechatronic systems. Our research and production facilities in Europe, Americas and Asia are linked together in a global technology

network. Here we concentrate not only on the development of new technologies, but also on the continuous optimisation of quality – at every process stage.

Among other things, our research activities include product design, simulation applications using a variety of analytical systems and the development of different steels and lubricants for rolling bearings.

# Partnership based on trust and trust based on quality

Total Quality by NSK: The synergies of our global network of NSK Technology Centres. Just one example of how we meet our requirements for high quality.

NSK is one of the leading companies with a long tradition in patent applications for machine parts. In our worldwide research centres, we not only concentrate on the development of new technologies, but also on the continual improvement

of quality based on the integrated technology platform of tribology, material technology, analysis and mechatronics. More about NSK at www.nskeurope.com or call us on +44(0)1636605123



## **Ball Screw Support Bearings**

## **NSKHPS BSBD Series**

Modern machine tools require ball screws that can accurately position a work piece or machine component, quickly and efficiently. The BSN / BSF range of bearings are support bearings designed to specifically meet these demanding requirements.

The double row configuration, with a 600 contact angle, enables the bearings to support large axial forces in both directions, while providing the accuracy and stiffness required by modern high precision machinery. The bearings are supplied sealed, greased for life and ready for installation. The bearings can be supplied as pairs (DT) for higher loads. In this case, the individual bearings are matched together.

Continually developing products with greater strength and higher accuracy, NSK's new NSKHPS series fully incorporates the advantages of NSK's world class design, materials, and manufacturing technology, setting a new standard for bearings.

Long Life

High Accuracy

High Performance Seal

Wide Range Lineup

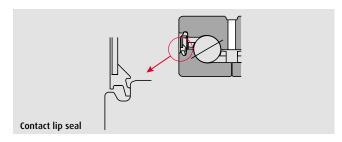


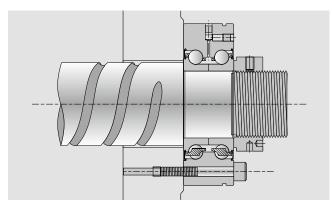
### **Types**

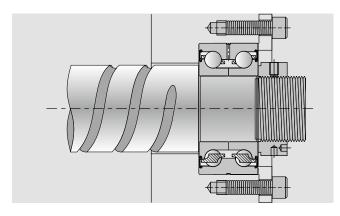
NSKHPS BSBD series is available for both housing mounting (BSN type) and face mounting (BSF type) with through holes for easy mounting. All types are greased for life and equipped with low friction contact lip seals with triple lip structure, achieving high grease retention and dust-proof performance while allowing high speeds.







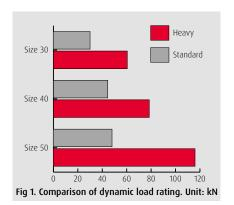


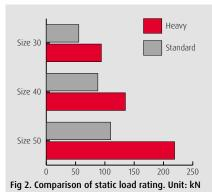


## **Heavy series**

Face mounting - BSF

A heavy series type is available on some sizes. This type has the same inner ring dimensions, but a larger ball size and outer ring diameter, allowing higher axial loads and stiffness.

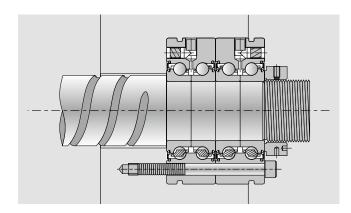





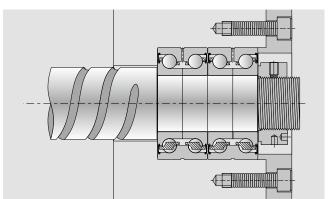
### **Matched Pairs**

If higher load capacities and/or stiffness are requested, a matched pair (DT) version can be ordered. A "V" is marked on the outer diameter surfaces of the bearings for proper matching and alignment. Matching surfaces are adjusted in order to control preload of each individual bearing.









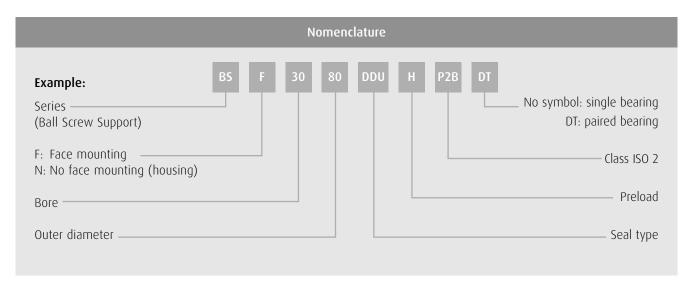
In case of pairs of the BSF series, the number and position of the through holes are different, please refer to the tables on page 12-13 for details.

## Fixing Bolts \*

In order to cope with the high loads applied to the ball screw support bearings, especially in those cases with belt driven ball screws where permanent radial force arises, NSK recommends to use bolts to class 10.9.

<sup>\*</sup>Fixing bolts are not included.



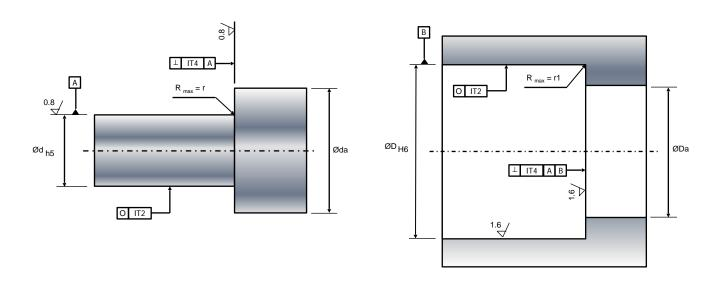


Feature	Benefit
60° contact angle	Enables bearings to support large axial forces
Double row	Supports axial load in two directions
Contact lip seal (seal runs in inner ring groove)	Provides excellent sealing characteristics, with low friction and heat generation
Greased	Greased for life (under normal operating conditions)
Relubrication facilities	Enables relubrication of bearing during operation if required
Mounting holes (BSF only)	Easy mounting of bearing, directly onto machinery
Extraction groove (BSF only)	To help with removal of bearing from machine
Set screws (BSF only)	Plugs relubrication holes to prevent contamination



## **Design of Shaft & Housing**

It is of utmost importance that shafts and housings are accurately and precisely mated in order to take full advantage of the precision bearings' capabilities, which include rotational accuracy and low heat generation. When the inner ring or outer ring is mounted onto a shaft or into a housing with some interference, the shape of shaft or housing (out of roundness) is transferred to the bearing raceway surfaces and affects running accuracy. The mating parts should be very accurate

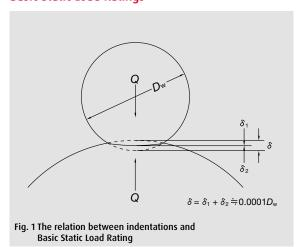


BSBD Type	Bore	r1 (min)	r (min)	min. Øda	max. ØDa
BSN/BSF	12	0.6	0.3	15	33
BSN/BSF	15	0.6	0.3	19.5	35
BSN/BSF	17	0.6	0.6	23	37
BSN/BSF	20	0.6	0.6	25	43
BSN/BSF	25	0.6	0.6	32	48
BSN/BSF	30	0.6	0.6	36	53
BSN/BSF*	30	0.6	0.6	36	64
BSN/BSF	35	0.6	0.6	45	62
BSN/BSF	40	0.6	0.6	50	67
BSN/BSF*	40	0.6	0.6	50	80
BSN/BSF	50	0.6	0.6	63	82
BSN/BSF*	50	0.6	0.6	63	98
BSN/BSF	60	0.6	0.6	80	100

<sup>\*</sup> Heavy series

## Static Load and Limiting Axial Load

### **Basic Static Load Ratings**

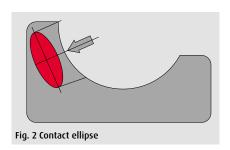


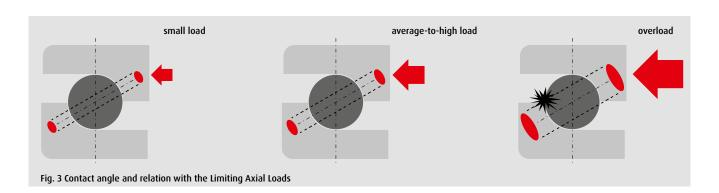
When subjected to an excessive load or a strong shock load, rolling bearings may incur a local permanent deformation of the rolling elements and raceway surface if the elastic limit is exceeded. The elastic deformation increases in area and depth as the load increases, and when the load exceeds a certain limit, the smooth running of the bearing is impeded.

In ISO the basic static load rating is defined as that static load which produces the following calculated contact stress at the centre of the contact area between the rolling element subjected to the maximum stress and the raceway surface, being for ball bearings 4,200 MPa. In this most heavily contacted area, the sum of the permanent deformation of the rolling element and that of the raceway is nearly 0.0001 times the rolling element's diameter.

### **Limiting Axial Load for Ball Screw Support Bearings**

Limiting axial load is defined as the maximum load whose large contact ellipse between the ball and raceway does not cause overriding of the shoulder of the raceway groove (Fig. 2). In the case of Ball Screw Support Bearings BSBD Series, the basic static axial load rating  $C_{0a}$  exceeds the limiting axial load by ball override, because the shoulder height of raceway groove is not considered in the ISO calculation. In that case, limiting axial load is more important than  $C_{0a}$  (Fig.3).



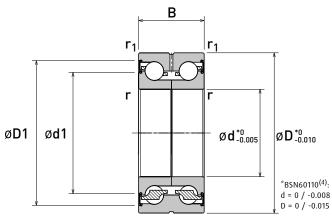


### Lubrication

Ball screw support bearings BSBD series are greased with sufficient grease volume for the operating life of the bearing. Depending on the operating and environmental conditions of the application, relubrication may be necessary. In this case, use grease compatible with mineral oil base grease. BSF and BSN are equipped with lubrication holes in the outer ring. The BSF series has axial and radial threaded holes fitted with grub screws for easy selection of the relubrication position.

## **BSN** Type





### **BSN Type**

The BSN Type bearings are double row, angular contact thrust ball bearings, with a 60° contact angle. They are equivalent to two single row bearings in a back-to-back arrangement, with a single outer ring. Bearings are supplied ready to be mounted. They come greased with long life lithium soap grease, with synthetic hydrocarbon base oil as well as mineral oil.

Under normal operating conditions, the bearings are greased for life. A relubrication groove located on the outside surface of the outer ring allows the bearings to be relubricated during operation if required. The bearings are sealed on both sides. The low friction contact lip seal runs in a grove in the inner ring. This gives excellent sealing characteristics, while minimising torque and heat generation.

Preload is set during manufacture so that the correct loading is achieved when the lock nut is tightened to provide the recommended clamping force.

Bearing Numbers	В	ounda	ry Dim	ensions (	mm)	Reference Dimensions (mm)		Basic Dynamic Load Rating		Limiting Axial Load <sup>(3)</sup>	Inertia (kg·cm²)	Axial rigidity	Tilting rigidity	Mass (kg)	Limiting Speed (min <sup>-1</sup> )	Starting torque <sup>(1)</sup> (Nm)	Clamping Force
	d	D	В	r (min)	r <sub>1</sub> (min)	d1	D1	(kN)	(kN)	(kN)	, ,	(м/µm)	(Nm/mrad)		Grease	(NIII)	(N)
BSN1242	12	42	25	0.3	0.6	23.7	32.7	18.5	24.0	17.6	0.068	375	50	0.200	8,000	0.05	4,030
BSN1545	15	45	25	0.3	0.6	26.7	35.7	19.4	26.9	19.4	0.101	400	60	0.220	7,200	0.05	4,050
BSN1747	17	47	25	0.6	0.6	28.1	37.7	20.3	29.7	21.2	0.130	450	80	0.230	6,700	0.05	4,400
BSN2052	20	52	28	0.6	0.6	32.6	43.0	26.4	41.0	29.3	0.258	650	140	0.310	5,800	0.13	7,600
BSN2557	25	57	28	0.6	0.6	37.6	48.0	28.3	48.0	34.0	0.413	750	210	0.360	5,100	0.16	8,100
BSN3062	30	62	28	0.6	0.6	42.6	53.0	30.0	55.5	38.5	0.624	850	290	0.398	4,500	0.19	8,600
BSN3072 <sup>(2)</sup>	30	72	38	0.6	0.6	49.1	64.4	60.5	94.0	66.5	1.800	950	440	0.740	3,900	0.59	11,100
BSN3572	35	72	34	0.6	0.6	53.1	62.2	42.0	77.5	52.0	1.410	900	400	0.660	3,800	0.21	13,500
BSN4075	40	75	34	0.6	0.6	55.1	67.2	44.5	88.0	58.5	1.950	1,000	560	0.650	3,500	0.24	14,100
BSN4090 <sup>(2)</sup>	40	90	46	0.6	0.6	63.1	80.1	78.5	135.0	91.0	5.200	1,200	910	1.380	3,100	1.02	18,700
BSN5090	50	90	34	0.6	0.6	70.1	82.2	48.0	110.0	71.5	5.000	1,250	1,050	0.930	2,800	0.33	15,400
BSN50110 <sup>(2)</sup>	50	110	54	0.6	0.6	78.1	97.5	116.0	219.0	149.0	14.600	1,400	1,600	2.460	2,500	1.06	19,100
BSN60110	60	110	45	0.6	0.6	83.1	99.3	86.5	187.0	126.0	12.900	1,300	1,600	1.820	2,400	0.50	20,900

Note 1. Starting torque indicates torque due to the preload of the bearing only. If you need further information please consult NSK

Note 2. Heavy series

Note 3. See definition on page 9

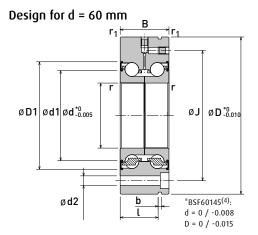
# **BSF** Type

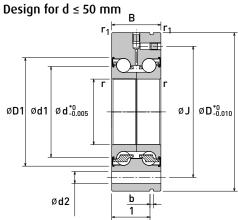
## **BSF** Type

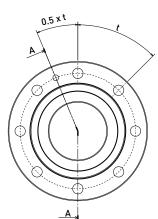
The BSF Type of bearings is equivalent to the BSN range of bearings, with an extended outer ring, with bolt holes for easy direct mounting.

Relubrication holes in outside surface and face of the outer ring allow for relubrication during operation if required. The holes are closed off with set screws. An extraction groove on the outer surface of the outer ring aids removal of the bearing.










Bearing Numbers	Bearing		ary ( m	oimens m)	Reference Dimensions (mm)								g screws	Basic Dynamic Load	Basic Static Load	Limiting Axial Load <sup>(3)</sup>	Inertia (kg·cm²)	Axial Rigidity	Tilting rigidity (Nm/	Mass (kg)	Limiting Speed (min <sup>-1</sup> )	torque <sup>(1)</sup>	Recommended Clamping Force		
	d	D	В	r (min)	r <sub>1</sub> (min)	d1	D1	J	d <sub>2</sub>	1	b	t	Size	Quantity	Rating (kN)	Rating (kN)	(kN)	,	(N/µm)	mrad)	\ \ \ \ \ \ \ \ \ \ \ \ \ \ \ \ \ \ \ \	Grease	(Nm)	(N)	
BSF1255	12	55	25	0.3	0.6	23.7	32.7	42	6.8	17	3	3 x 120°	M6	3	18.5	24.0	17.6	0.068	375	50	0.370	8,000	0.05	4,030	
BSF1560	15	60	25	0.3	0.6	26.7	35.7	46	6.8	17	3	3 x 120°	M6	3	19.4	26.9	19.4	0.101	400	60	0.440	7,200	0.05	4,050	
BSF1762	17	62	25	0.6	0.6	28.1	37.7	48	6.8	17	3	3 x 120°	M6	3	20.3	29.7	21.2	0.130	450	80	0.460	6,700	0.05	4,400	
BSF2068	20	68	28	0.6	0.6	32.6	43.0	53	6.8	19	3	4 x 90°	M6	4	26.4	41.0	29.3	0.258	650	140	0.610	5,800	0.13	7,600	
BSF2575	25	75	28	0.6	0.6	37.6	48.0	58	6.8	19	3	4 x 90°	M6	4	28.3	48.0	34.0	0.413	750	210	0.730	5,100	0.16	8,100	
BSF3080	30	80	28	0.6	0.6	42.6	53.0	63	6.8	19	3	6 x 60°	M6	6	30.0	55.5	38.5	0.624	850	290	0.783	4,500	0.19	8,600	
BSF30100 <sup>(2)</sup>	30	100	38	0.6	0.6	49.1	64.4	80	8.8	30	3	8 x 45°	M8	8	60.5	94.0	66.5	1.800	950	440	1.710	3,900	0.59	11,100	
BSF3590	35	90	34	0.6	0.6	53.1	62.2	75	8.8	25	3	4 x 90°	M8	4	42.0	77.5	52.0	1.410	900	400	1.200	3,800	0.21	13,500	
BSF40100	40	100	34	0.6	0.6	55.1	67.2	80	8.8	25	3	4 x 90°	M8	4	44.5	88.0	58.5	1.950	1000	560	1.490	3,500	0.24	14,100	
BSF40115 <sup>(2)</sup>	40	115	46	0.6	0.6	63.1	80.1	94	8.8	36	3	12 x 30°	M8	12	78.5	135.0	91.0	5.200	1200	910	2.560	3,100	1.02	18,700	
BSF50115	50	115	34	0.6	0.6	70.1	82.2	94	8.8	25	3	6 x 60°	M8	6	48.0	110.0	71.5	5.000	1250	1,050	1.890	2,800	0.33	15,400	
BSF50140 <sup>(2)</sup>	50	140	54	0.6	0.6	78.1	97.5	113	11.0	45	3	12 x 30°	M10	12	116.0	219.0	149.0	14.600	1400	1,600	4.460	2,500	1.06	19,100	
BSF60145	60	145	45	0.6	0.6	83.1	99.3	120	8.8	35	3	8 x 45°	M8	8	86.5	187.0	126.0	12.900	1300	1,600	4.060	2,400	0.50	20,900	

Note 1. Starting torque indicates torque due to the preload of the bearing only. If you need further information please consult NSK

Note 2. Heavy series

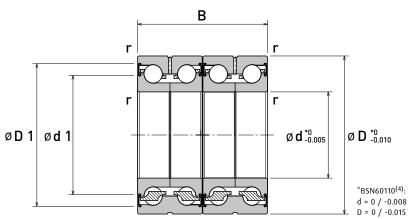
Note 3. See definition on page 9

# **BSN-DT Series**



### **BSN-DT Series**

The matched DT pairs are essentially the same as the individual bearings. The two bearings have been manufactured to match together in a paired version. Both bearings have a V-shaped mark on the outer diameter to ensure that they are arranged correctly.



Bearing Numbers	Bound	lary Dir	nensio	ons (mm)	Dime	rence nsions m)	Basic Dynamic Load Rating	<b>Load Rating</b>	Limiting Axial Load <sup>(3)</sup> (kN)	Inertia (kg·cm²)	Axial rigidity (N/µm)	Tilting rigidity (Nm/mrad)	Mass (kg)	Limiting Speed (min <sup>-1</sup> )	Starting torque <sup>(1)</sup>	Recommended Clamping Force (N)
	d	D	В	r (min)	d <sub>1</sub>	D <sub>1</sub>	(kN)	(kN)	` '	, ,	,	(MIII/IIIIau)	, ,,	Grease	(Nm)	(N)
BSN1747-DT	17	47	50	0.6	28.1	37.7	33.0	59.5	42.5	0.260	790	175	0.46	6,700	0.10	4,400
BSN2052-DT	20	52	56	0.6	32.6	43.0	43.0	82.0	58.5	0.516	1,180	320	0.620	5,800	0.26	7,600
BSN2557-DT	25	57	56	0.6	37.6	48.0	46.0	96.0	68.0	0.826	1,370	460	0.720	5,100	0.32	8,100
BSN3062-DT	30	62	56	0.6	42.6	53.0	49.0	111.0	77.0	1.248	1,580	620	0.796	4,500	0.37	8,600
BSN3072-DT <sup>(2)</sup>	30	72	76	0.6	49.1	64.4	98.0	188.0	133.0	3.600	1,800	990	1.480	3,900	1.17	11,100
BSN3572-DT	35	72	68	0.6	53.1	62.2	68.0	155.0	104.0	2.820	1,630	900	1.320	3,800	0.41	13,500
BSN4075-DT	40	75	68	0.6	55.1	67.2	72.0	176.0	117.0	3.900	1,850	1,200	1.300	3,500	0.49	14,100
BSN4090-DT <sup>(2)</sup>	40	90	92	0.6	63.1	80.1	128.0	269.0	182.0	10.400	2,300	2,000	2.760	3,100	2.03	1,870
BSN5090-DT	50	90	68	0.6	70.1	82.2	78.0	220.0	143.0	10.000	2,330	2,220	1.860	2,800	0.66	15,400
BSN50110-DT <sup>(2)</sup>	60	110	90	0.6	78.1	97.5	140.0	375.0	251.0	25.800	2,500	3,500	3.640	2,500	2.11	19,100
BSN60110-DT	60	110	90	0.6	83.1	99.3	140.0	375.0	251.0	25.800	2,500	3,500	3.640	2,400	0.50	20,900

Note 1. Starting torque indicates torque due to the preload of the bearing only. If you need further information please consult NSK

Note 2. Heavy series

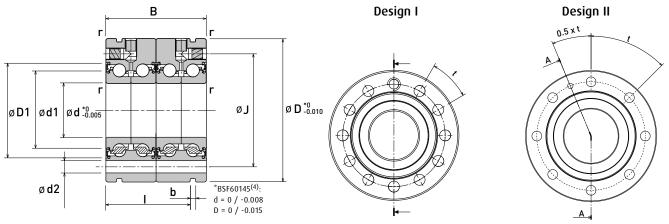
Note 3. See definition on page 9

## **BSF-DT Series**

### **BSF-DT Series**

The matched DT pairs are essentially the same as the individual bearings. The two bearings have been manufactured to match together in the paired version. All sizes except one have different fixing holes in the outer ring. Both bearings have a V-shaped mark on the outer diameter to ensure that they are arranged correctly during the mounting process





Bearing Numbers	Dim	Bou nensi		y (mm)	Reference Dimensions (mm)							Fixing screws		Load	Basic Static Load	Limiting Axial Load <sup>(3)</sup>	Inertia	Axial Rigidity	Tilting rigidity (Nm/	Mass (kg)	Limiting Speed (min-1)	torque <sup>(1)</sup>	Recommended Clamping Force Design	
	d	D	В	r (min)	d <sub>1</sub>	D <sub>1</sub>	J	d <sub>2</sub>	1	b	t	Size	Quantity	Rating (kN)	Rating (kN)	(kN)		(N/µm)	mrad)	, 5,	Grease	(Nm)	(N)	
BSF1762-DT	17	62	50	0.6	28.1	37.7	48	6.8	42	3	6 x 60°	M6	5	33.0	59.5	42.5	0.260	790	175	0.890	6,700	0.10	4,400	I
BSF2068-DT	20	68	56	0.6	32.6	43.0	53	6.8	47	3	8 x 45°	M6	7	43.0	82.0	58.5	0.516	1,180	320	1.170	5,800	0.26	7,600	1
BSF2575-DT	25	75	56	0.6	37.6	48.0	58	6.8	47	3	8 x 45°	M6	7	46.0	96.0	68.0	0.826	1,370	460	1.460	5,100	0.32	8,100	I
BSF3080-DT	30	80	56	0.6	42.6	53.0	63	6.8	47	3	12 x 30°	M6	11	49.0	111.0	77.0	1.248	1,580	620	1.580	4,500	0.37	8,600	T
BSF30100-DT <sup>(2)</sup>	30	100	76	0.6	49.1	64.4	80	8.8	68	3	8 x 45°	M8	8	98.0	188.0	133.0	3.600	1,800	990	3.420	3,900	1.17	11,100	II
BSF3590-DT	35	90	68	0.6	53.1	62.2	75	8.8	59	3	8 x 45°	M8	7	68.0	155.0	104.0	2.820	1,630	900	2.300	3,800	0.41	13,500	1
BSF40100-DT	40	100	68	0.6	55.1	67.2	80	8.8	59	3	8 x 45°	M8	7	72.0	176.0	117.0	3.900	1,850	1,200	2.880	3,500	0.49	14,100	I
BSF40115-DT <sup>(2)</sup>	40	115	92	0.6	63.1	80.1	94	8.8	82	3	12 x 30°	M8	12	128.0	269.0	182.0	10.400	2,300	2,000	5.120	3,100	2.03	18,700	П
BSF50115-DT	50	115	68	0.6	70.1	82.2	94	8.8	59	3	12 x 30°	M8	11	78.0	220.0	143.0	10.000	2,330	2,220	3.620	2,800	0.66	15,400	I
BSF50140-DT <sup>(2)</sup>	50	140	108	0.6	78.1	97.5	113	11	99	3	12 x 30°	M10	12	188.0	440.0	299.0	29.000	2,690	3,560	8.920	2,500	2.11	19,100	П

Note 1. Starting torque indicates torque due to the preload of the bearing only. If you need further information please consult NSK

Note 2. Heavy series

Note 3. See definition on page 9

# Notes





## NSK Sales Offices - Europe, Middle East and Africa

#### UK

NSK UK Ltd. Northern Road, Newark Nottinghamshire NG24 2JF Tel. +44 (0) 1636 605123 Fax +44 (0) 1636 643276 info-uk@nsk.com

#### France & Benelux

NSK France S.A.S. Quartier de l'Europe 2, rue Georges Guynemer 78283 Guyancourt Cedex Tel. +33 (0) 1 30573939 Fax +33 (0) 1 30570001 info-fr@nsk.com

### Germany, Austria, Switzerland, Nordic

NSK Deutschland GmbH Harkortstraße 15 40880 Ratingen Tel. +49 (0) 2102 4810 Fax +49 (0) 2102 4812290 info-de@nsk.com

## Italy

NSK Italia S.p.A. Via Garibaldi, 215 20024 Garbagnate Milanese (MI) Tel. +39 02 995 191 Fax +39 02 990 25 778 info-it@nsk.com

#### Middle East

NSK Bearings Gulf Trading Co.
JAFZA View 19, Floor 24 Office 2/3
Jebel Ali Downtown,
PO Box 262163
Dubai, UAE
Tel. +971 (0) 4 804 8205
Fax +971 (0) 4 884 7227
info-me@nsk.com

#### Poland & CEE

NSK Polska Sp. z o.o. Warsaw Branch Ul. Migdałowa 4/73 02-796 Warszawa Tel. +48 22 645 15 25 Fax +48 22 645 15 29 info-pl@nsk.com

### Russia

NSK Polska Sp. z o.o. Russian Branch Office I 703, Bldg 29, 18<sup>th</sup> Line of Vasilievskiy Ostrov, Saint-Petersburg, 199178 Tel. +7 812 3325071 Fax +7 812 3325072 info-ru@nsk.com

#### South Africa

NSK South Africa (Pty) Ltd. 25 Galaxy Avenue Linbro Business Park Sandton 2146 Tel. +27 (011) 458 3600 Fax +27 (011) 458 3608 nsk-sa@nsk.com

### Spain

NSK Spain, S.A. C/ Tarragona, 161 Cuerpo Bajo 2ª Planta, 08014 Barcelona Tel. +34 93 2892763 Fax +34 93 4335776 info-es@nsk.com

### Turkey

NSK Rulmanları Orta Doğu Tic. Ltd. Şti 19 Mayıs Mah. Atatürk Cad. Ulya Engin İş Merkezi No: 68/3 Kat. 6 P.K.: 34736 - Kozyatağı - İstanbul Tel. +90 216 4777111 Fax +90 216 4777174 turkey@nsk.com

Please also visit our website: www.nskeurope.com Global NSK: www.nsk.com

